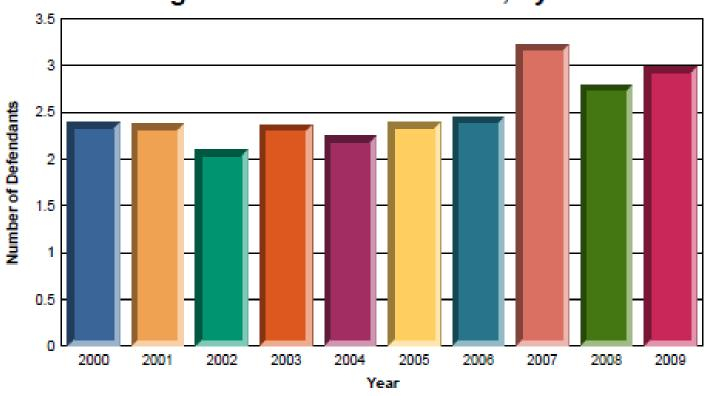
### *Legal*Metric®

# Multiple Defendants in Patent Cases

By Greg Upchurch
LegalMetric Director of Research
J.D.-Yale Law School
Adjunct Professor-Washington University School of

# Nationwide: Average Number of Defendants

#### Average Number of Defendants, by Year



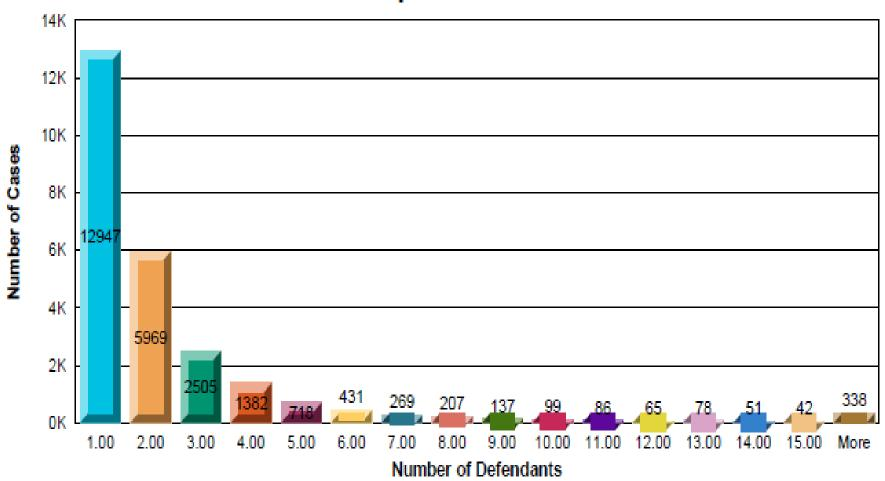
### Nationwide: Average Number of Defendants

- From 2000 through 2009, the average number of defendants in patent cases, as filed was 2.6
- For the entire period, the average varied from just over 2 (2002) to just over 3 (2007)
- There seems to a slight upward trend nationwide in number of defendants per case



#### Nationwide: Number of Defendants

#### Number of Cases with Specified Number of Defendants





#### Nationwide: Number of Defendants

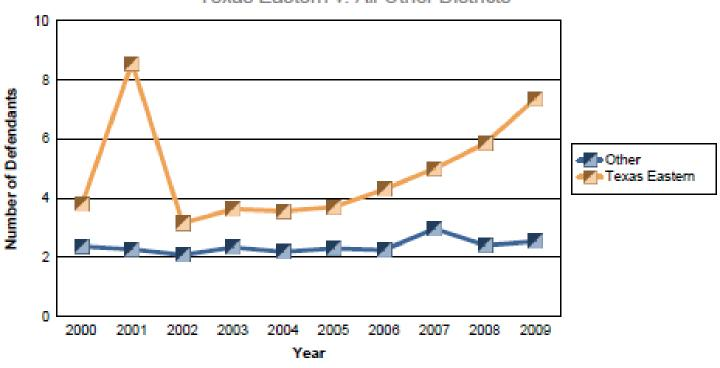
- For the entire period, the largest number of cases involved just one defendant
- The number of cases with 2 defendants was roughly ½ the number with 1 defendant
- A significant number of cases had more than 15 defendants



### Number of Defendants in Texas Eastern District

#### Average Number of Defendants

Texas Fastern v. All Other Districts



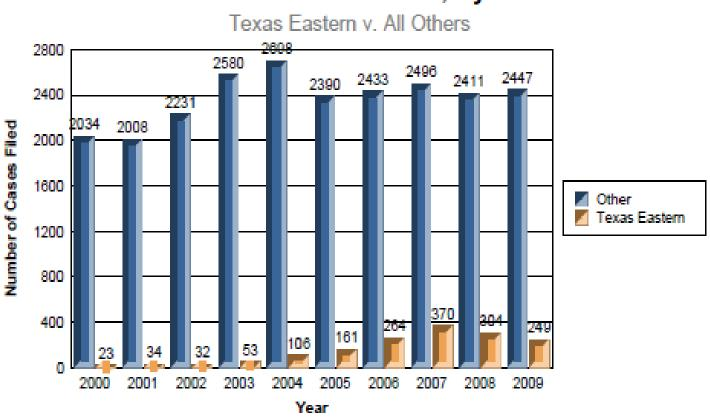
### Number of Defendants in Texas Eastern District

- The average number of defendants in the Eastern District of Texas exceeds the average number in all the other districts consistently from 2000 through 2009.
- Since 2004, the average number of defendants in the Eastern District of Texas has shown a gradual increase.
- The figure for 2001 may in part be a result of the relatively small number of cases filed in that year, compared to other years (see below)



## Number of Defendants in Texas Eastern District

#### Number of Cases Filed, by Year





#### Source

Data Extracted from LegalMetric Multiple
 Defendants Report for 2010.

